Representations for Evolutionary Algorithms

Franz Rothlauf
University of Mannheim
D-68131 Mannheim/Germany
rothlauf@uni-mannheim.de

GECCO 2006, July 2006

Structure of the Tutorial

- A Short Introduction to Representations
 - Defining Representations
 - Representations, Operators, and Metrics
 - Direct and Indirect Representations
- Design Guidelines for Representations
- Properties of Representations
 - Redundant Representations and Neutral Networks
 - High-Locality Representations
 - Domino Convergence and Genetic Drift

Scope of the Tutorial

- Illustrate the influence of representations on the performance of EAS.
- Illustrate the relationship between problem difficulty and used representation/operator.
- Review design guidelines for high-quality representations.
- Focus on some properties of representations
 - Redundant representations and neutral search spaces
 - High-locality representations
 - (Exponentially scaled alleles)

Representations for Evolutionary Algorithms

Page 1

Defining Representations

- A representation assigns genotypes to corresponding phenotypes.
- Every search and optimization algorithms needs a representation.
- The representation allows to represent a solution to a specific problem.
- Different representations can be used for the same problem.
- Performance of search algorithm depends on properties of the used representation and how suitable is the representation in the context of the used genetic operators.

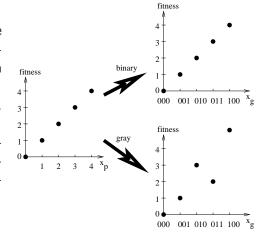
- There are many different representations.
- Standard representations are binary, real-valued vectors, messy encodings, tree structures,...
- ... and we assume that everybody has some experience at least with some of them.

A Short Introduction to Representations

Page 4

Defining Representations (4)

- Representations change the character and difficulty of optimization problems.
- For example $f_p = x_p$, where $x_p \in \mathbb{N}$.
- Different problem depending on the used representations (Gray versus binary).



Defining Representations (3)

Every optimization problem f(x) can be separated into a genotypephenotype mapping f_q and a phenotype-fitness mapping f_p :

$$f_g(\boldsymbol{x}_g): \Phi_g \to \Phi_p,$$

 $f_p(\boldsymbol{x}_p): \Phi_p \to \mathbb{R},$

where $f = f_p \circ f_g = f_p(f_g(\boldsymbol{x}_g))$.

A change of f_q also changes the properties of f.

The genetic operators mutation and crossover are applied to x_g , whereas the selection process is based on the fitness of x_p .

 $f_p(\boldsymbol{x}_p)$ determines the difficulty and complexity of a problem.

 $f_q(\boldsymbol{x}_q)$ is the used representation.

There are $||\Phi_q||!$ different representations.

A Short Introduction to Representations

Page 5

Defining Representations (5)

- Phenotypic problem easy to solve for hill-climber.
- When using bit-flipping GA the Gray-encoded problem is easier to solve than the binary-encoded problem.
- Gray encoding induces less local optima when used on problems of practical relevance (compare Free Lunch theorem (Whitley, 2000)).
- Resulting problem difficulty depends on used search method.
 If other search methods (e.g. other operators) are used, then problem difficulty is different (compare (Reeves, 2000)).

Representations, Operators, Metrics

Representation, metric defined on Φ_q and Φ_p , and genetic operators depend on each other and are closely related.

- ullet A representation is just a mapping from Φ_q to Φ_p . It assigns any $x_q \in \Phi_q$ to an $x_p \in \Phi_p$.
- \bullet In both search spaces, Φ_q and Φ_p , a metric is or has to be defined. The metric determines the distances between the individuals and is the basis for measuring similarities between individuals. In general, the metric used for Φ_p is defined by the considered problem. The metric used for Φ_q is determined by the used search operators.
- Genotypic operators like mutation and crossover are defined based on the used metric.

A Short Introduction to Representations

Page 8

Page 9

Representations, Operators, Metrics (3)

Results:

- ullet Metric on Φ_q and used operators depend on each other. The one determines the other.
- ullet Representations transform the metric on Φ_q to the (problemdependent) metric on Φ_p . (Compare locality, causality, and distance distortion)

Representations, Operators, Metrics (2)

Mutation:

The application of mutation to an individual results in a new individual with similar properties. There is a small distance betwen offspring and parent.

Crossover:

Crossover combines the properties of two or more parents in an offspring. The distance between offspring and parent should be smaller than the distance between both parents.

(compare also (Surry and Radcliffe, 1996a) and (Liepins and Vose, 1990))

A Short Introduction to Representations

Direct Representations

If the genetic operators are applied directly to the phenotypes it is not necessary to specify a representation and the phenotypes are identical with the genotypes:

$$f_g(\boldsymbol{x}_g): \Phi_g \to \Phi_g,$$

 $f_p(\boldsymbol{x}_p): \Phi_g \to \mathbb{R}.$

This means, f_g is the identity function $f_g(x_g) = x_g$.

Using direct representations do not neccessarily make life easier:

- Design of proper operators is difficult
- How can we apply EDAs?
- Representation issues are not important any more ($\Phi_q = \Phi_p$ and $f_q(x_q) = x_q$).

erties can be used.

benefits:

Representation issues are also relevant to Genetic Programming.

Phenotypes: Programs, logical expressions.

Genotypes: Bitstrings, trees, ...

Neglecting proper genotype-phenotype mappings can result in low performance of GP approaches.

A Short Introduction to Representations

Page 12

A Short Introduction to Representations

problem-specific knowledge.

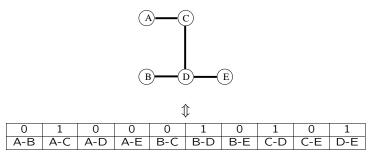
Page 13

Indirect Representations - Specific Constraints

Example: Tree optimization problems

A tree is a fully connected graph with exactly n-1 links (for an n node network). There are no circles in a tree.

A graph can be represented by its characteristic vector.



Indirect Representations - Specific Constraints (2)

Prüfer numbers are a one-to-one mapping between trees and a sequence of integers. A tree with n nodes is represented by a string of length n-2 over an alphabet of n symbols.

The use of an explicite genotype-phenotype mapping has some

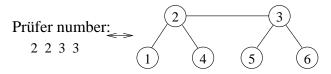
• Standardized genetic operators with known behavior and prop-

• An indirect representation is necessary if problem-specific op-

• Representation can make problem easier by incorporating

erators are either not available or difficult to design.

• Specific constraints can be considered.



Therefore, using Prüfer numbers allows to consider the constraint that the graph is a tree (For other representations repair operators are necessary).

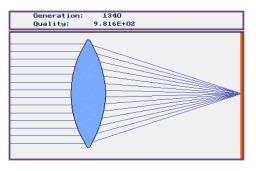
- When mapping many different types of phenotypes on only a few types of different genotypes (binary, integer, or continuous representations), it is possible to use standardized operators.
- Behavior of EAs for standard representations like binary (simple GAs) or continuous (evolution strategies) representations well understood.
- Mapping phenotypes on binary genotypes allows the use of schemata and effective linkage learning GAs (under the assumption that the problem still remains decomposable and that binary encodings allow a natural encoding of the problem).

A Short Introduction to Representations

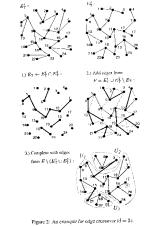
Page 16

Indirect Representations - Problem-specific Operators (2)

For some types of problems no problem-specific operators exist that can be applied to direct representations.



- For many real-world problems there are no problem-specific operators available.
- Developing of problem-specific operators is difficult and often additional repair mechanisms must be used to ensure a valid solution.



(from (Raidl, 2000))

A Short Introduction to Representations

Page 17

Indirect Representations - Problem-specific Knowledge

Incorporating problem-specific knowledge in the representations to increase GA performance:

- Increase the initial supply of solutions that are similar to the optimal solution.
- Use high-locality representations for easy problems.
- Consider specific properties of the optimal solution (e.g. stars and trees).
- Use representations that make a problem easier for a specific optimization method.

- A Short Introduction to Representations
- Design Guidelines for Representations
- Properties of Representations
 - Redundant Representations and Neutral Networks
 - High-Locality Representations
 - Domino Convergence and Genetic Drift

Design Guidelines for Representations Page 20

Goldberg's Recommendations (2)

- The recommendations caused a lot of critics (Radcliffe, 1997; Fogel and Stayton, 1994).
- What is a natural representation of a problem? (For example, is using binary representations for encoding real-valued phenotypes a natural representation?)
- Principles mainly aimed at binary representations and crossoverbased GAs that process schemata. Not big help for other search methods like evolution strategies or evolutionary programming as these search methods do not process schema.

- Principle of meaningful building blocks: The schemata should be short, of low order, and relatively unrelated to schemata over other fixed positions.
- Principle of minimal alphabets: The alphabet of the encoding should be as small as possible while still allowing a natural representation of solutions (qualified by (Goldberg, 1991))

from (Goldberg, 1989))

Design Guidelines for Representations

Page 21

Radcliffe's Recommendations

Representation and operators belong together and can not be separated from each other (Radcliffe, 1992).

Design of representation-independent evolutionary algorithms is possible if the following properties are considered (Surry and Radcliffe, 1996b):

- **Respect**: Offspring produced by recombination are members of all formae to which both their parents belong.
- **Transmission**: Every gene is set to an allele which is taken from one of the parents.
- **Assortment**: Offspring can be formed with any compatible characteristics taken from the parents.
- **Ergodicity**: Iterative use of operators allow to reach any point in the search space.

Palmer's Recommendations

- An encoding should be able to represent all possible phenotypes.
- An encoding should be unbiased in the sense that all possible individuals are equally represented in the set of all possible genotypic individuals.
- An encoding should encode no infeasible solutions.
- The decoding of the phenotype from the genotype should be easy.
- An encoding should possess locality. Small changes in the genotype should result in small changes in the phenotype (compare statements about metric).

from (Palmer, 1994))

Design Guidelines for Representations

Page 24

Ronald's Recommendations (2)

- The problem should be represented at the correct level of abstraction.
- Encodings should exploit an appropriate genotype-phenotype mapping process if a simple mapping to the phenotype is not possible.
- Isomorphic forms, where the phenotype of an individual is encoded with more than one genotype, should not be used.

from (Ronald, 1997))

Ronald's Recommendations

- Encodings should be adjusted to a set of genetic operators in a way that the building blocks are preserved from the parents to the offspring (Fox and McMahon, 1991).
- Encodings should minimize nonlinearities in fitness functions (Beasley et al., 1993). This means, representations should make the problem easier.
- Feasible solutions should be preferred.

Design Guidelines for Representations

Page 25

Design Guidelines - Summary

- Based on observations for specific test problems there are some common, fuzzy ideas about what is a good representation.
- Recommendations too general to be helpful for designing or evaluating representations.
- There is a lack of analytical models describing the influence of representations on EAs.
- To verify (or reject) observations analytical models are necessary.

- A Short Introduction to Representations
- Design Guidelines for Representations
- Properties of Representations
 - Redundant Representations and Neutral Networks
 - High-Locality Representations
 - Domino Convergence and Genetic Drift

Redundant Representations

Page 28

Redundant Representations

Page 29

Page 31

Redundant Representations (2)

There are different opinions regarding the influence of redundant representation on the performance of EAs.

- Redundant representations reduce EA performance due to loss of diversity (Davis, 1989; Eshelman and Schaffer, 1991; Ronald et al., 1995)
- Redundant representations increase EA performance (Gerrits and Hogeweg, 1991; Cohoon et al., 1988; Julstrom, 1999)

Redundant Representations (3)

of encoded information.

Redundant Representations

larger than the number of phenotypes.

• Large amount of work considers the *neutral theory* (Kimura, 1983). This theory assumes that not natural selection fixing advantageous mutations but the random fixation of neutral mutations is the driving force of molecular evolution.

Representations are redundant if the number of genotypes is

• Using redundant representations f_q means changing $f = f_p(f_q)$.

Redundant representations are more inefficient encodings which

use a higher number of alleles but do not increase the amount

Redundant representations are not an invention of AI re-

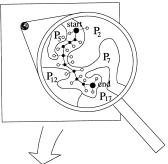
searchers but are commonly used in nature.

There are additional plateaus in the fitness landscape.

- Following these ideas redundant representations (neutral networks) are used in EAs with great enthusiasm.
- There is hope that increasing the evolvability of a system also increases the performance of the system (Barnett, 1997; Barnett, 1998; Shipman, 1999; Shipman et al., 2000b; Shackleton et al., 2000; Shipman et al., 2000a; Ebner et al., 2001; Smith et al., 2001c; Smith et al., 2001a; Smith et al., 2001b; Barnett, 2001; Yu and Miller, 2001; Yu and Miller, 2002; Toussaint and Igel, 2002).
- (Knowles and Watson, 2002) showed exemplarily that this is not true!

Redundant Representations Page 30 Redundant Representations

Genotype Space



Different phenotypes encountered along random neutral walk:

 P_2 P_5

 P_{12}

from (Ebner et al., 2001)

Neutral Network: Set of genotypes connected by single-point mutations that map to the same phenotype.



Redundant Representations

Page 32

In the following slides we present a model that

- explains how redundancy changes the performance of EAs and
- allows quantitative predictions of EA performance (Rothlauf and Goldberg, 2003).

Benefits of Neutral Networks

- Population can drift along these neutral networks.
- Reducing the chance of being trapped in sub-optimal solutions.
- Population is quickly able to recover after a change has occurred.
- Evolvability of the system increases.

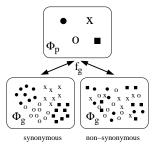
Redundant Representations

Page 33

Synonymously versus Non-synonymously Redundant Representations

When using redundant representations it can be distinguished between:

- Synonymously redundant representations: All genotypes that encode the same phenotype are similar to each other.
- Non-synonymously redundant representations: Genotypes that encode the same phenotype are not similar to each other.

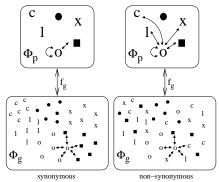


ullet order of redundancy $k_r = rac{\log(|\Phi_p|)}{\log(|\Phi_a|)}$ and

due to the problem representation f_q .

optimal phenotypic BB of order k_p .

- Non-synonymously redundant representations do not allow guided search.
- EA search becomes random.
- Similar effect as low locality representations.



Effects of small mutation steps

Redundant Representations

Page 36

Redundant Representations

• $k_r = \frac{k_g}{k_p}$

Page 37

Modeling Redundant Representations (2)

Example 1:

genotypes x_g	x_p
00 00, 00 01, 01 00, 01 01	0 0
10 00, 10 01, 11 00, 11 01	1 0
00 10, 01 11, 00 11, 01 11	0 1
10 10, 10 11, 11 10, 11 11	1 1

- k = 2 (order of phenotypic BBs)
- $k_r = 2$ (One allele of a phenotype is represented using two alleles of a genotype)
- Uniform redundancy: r=4 (the best BB (e.g., $x_p=11$) is represented by four genotypic BBs)

Modeling Redundant Representations (3)

Example 2:

genotypes x_g	x_p
000, 001, 010, 100, 101, 110, 011	0
111	1

Synonymously redundant representations can be described using

 \bullet over-, resp. underrepresentation r of the optimal solution

• r: Number of genotypic BBs of order k_q that represent the

When using the notion of BBs and binary representations:

- k = 1 (order of phenotypic BBs)
- $k_r=3$ (One phenotypic allele is represented using three genotypic alleles)
- Non-uniform redundancy: r=1 (best BB ($x_p=1$) is represented by one genotypic BB ($x_q=111$))

The Gambler's ruin model (Feller, 1957) can be used for modeling the iterated decision making in GAs.

A gambler with initial stake x_0 wishes to increase his funds to a total of N units by making a sequence of bets against a gaming house. Each bet has fixed probability p of winning (q = 1 - p) of losing), and we wish to know the probability of succeeding (getting N units) or failing (losing all units).

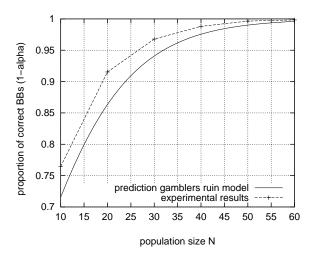
Following (Harik et al., 1997) the probability that a GA with a population size N converges after t_{conv} generations to the correct solution is

$$P_n = \frac{1 - (q/p)^{x_0}}{1 - (q/p)^N}$$

Redundant Representations

Page 40

Population Sizing for GAs (3)



150-bit one-max problem (k=1, $\sigma_{BB}=0.25$, d=1 and m=150)

Population Sizing for GAs (2)

After some calculations we get:

$$N \approx -2^{k-1} \ln(\alpha) \frac{\sigma_{BB} \sqrt{\pi m'}}{d}$$

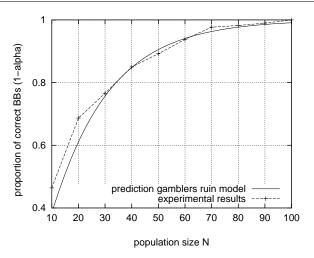
N is the necessary population size, $\alpha=1-P_n$ the probability P_n that the optimal BB cannot be found (probability of failure) and k is the order of the BBs.

 σ_{BB} (variance of BBs), d (fitness difference between best and second best BB), m'=m-1 (number of BBs) and k are problem-dependent.

Redundant Representations

Page 41

Population Sizing for GAs (4)



Ten concatenated 3-bit deceptive traps (k = 3, $\sigma_{BB} = 1$, d = 1 and m = 10)

Population Sizing for GAs (6)

model can be extended:

Now we have to ask how the redundancy of a representation influences GA performance?

Observation: Redundant representation change the initial supply x_0 of BBs.

For binary problem representation:

$$x_0 = N \frac{r}{2kk_r},$$

where N is the population size.

Redundant Representations

Page 44

Redundant Representations

Page 45

Population Sizing for GAs (7)

Conclusions from this model:

- Redundant representations can change the performance of EAs.
- If representations are synonymously redundant:
 - Uniformly redundant representations do not change the performance of EAs!
 - If the optimal BB is overrepresented GA performance increases.
 - If the optimal BB is underrepresented GA performance decreases.
- Redundant representations can not be used systematically if there is no problem-specific knowledge!

Population Sizing for GAs (8)

What must be considered when using redundant representations?

When using synonymously redundant representations the existing

 $N \approx -\frac{2^{k_r k - 1}}{r} \ln(\alpha) \frac{\sigma_{BB} \sqrt{\pi m'}}{d}$

The population size N that is necessary to find the optimal so-

lution with probability $P_n = 1 - \alpha$ goes with $O\left(\frac{2^{k_r}}{r}\right)$.

- 1. How does the used representation change the size of the search space?
- 2. Is the representation synonymously redundant?
- 3. Are some solutions overrepresented?

Examining these properties allows the user to increase the performance of EAs!

In the following slides we show how this theory can be used for predicting EA performance when using the trivial voting mapping for binary problems.

Redundant Representations

Page 48

Trivial Voting Mapping (2)

Examples:

genotypes x_g	x_p
000, 001, 010, 100	0
110, 101, 011, 111	1

- k = 1
- $k_r = 3$
- u = 2
- k = 1
- $k_r = 3$
- u = 1

Redundant Representations Page 50

Trivial Voting Mapping

- The trivial voting mapping (TVM) assigns binary phenotypes to binary genotypes.
- One bit of the phenotype is represented by k_r genotypic bits.
- ullet In general, a phenotypic bit is 0 if less than u genotypic bits are zero. If more than u genotypic bits are 1 then the phenotypic bit is 1.
- For $u = k_r/2$ the value of the phenotypic bit is determined by the majority of the genotypic bits (majority vote)

In general:

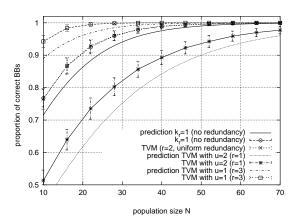
$$x_i^p = \begin{cases} 0 \text{ if } & \sum_{j=0}^{k_r-1} x_{k_ri+j}^g < u \\ 1 \text{ if } & \sum_{j=0}^{k_r-1} x_{k_ri+j}^g \geq u, \end{cases}$$

where $u \in \{1, \ldots, k_r\}$.

Redundant Representations

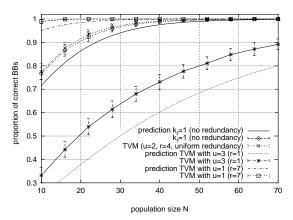
Page 49

Trivial Voting Mapping (3)



Experimental and theoretical results of the proportion of correct BBs on a 150-bit one-max problem using the trivial voting mapping for $k_r = 2$.

Redundant Representations Page 51

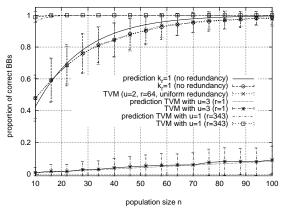


Experimental and theoretical results of the proportion of correct BBs on a 150-bit one-max problem using the trivial voting mapping for $k_r = 3$.

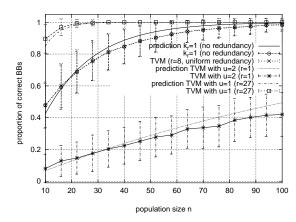
Redundant Representations

Page 52

Trivial Voting Mapping (6)



Experimental and theoretical results of the proportion of correct BBs for ten concatenated 3-bit deceptive traps and $k_r=3$.



Experimental and theoretical results of the proportion of correct BBs for ten concatenated 3-bit deceptive traps and $k_r = 2$.

Page 53

Redundant Representations

Redundant Representations - Summary

- There are theoretical models that allow us to predict the expected GA performance when using redundant representations $(N = O(2^{k_r}/r))$.
- There are guidelines for the design of redundant representations:
 - Do not use non-synonymously redundant representations)!
 - If you use redundant representations you have to investigate:
 - * How does the representation change the size of the search space?
 - * Are solutions similar to the optimal solution overrepresented?
 - If there is no knowledge about the optimal solution use a uniformly redundant representation.

Redundant Representations Page 54 Redundant Representations Page 55

- A Short Introduction to Representations
- Design Guidelines for Representations
- Properties of Representations
 - Redundant Representations and Neutral Networks
 - High-Locality Representations
 - Domino Convergence and Genetic Drift

High-locality representations

Page 56

Locality (2)

The locality of a representation describes how well neighboring phenotypes correspond to neighboring genotypes. Therefore, the locality of a representation is high, if neighboring

genotypes correspond to neighboring phenotypes.

Locality, causality, and distance distortion describe how well the metric on Φ_p fits to the metric on Φ_g . If they fit well the locality is high.

Representations f_g that change the distances between corresponding genotypes and phenotypes modify the difficulty of the problem (difficulty(f_p)).

Locality

- Representations (genotype-phenotype mappings) can change the structure of the neighborhood and the structure of the fitness landscapes.
- Each neighbor can be reached directly by a move (mutation, crossover, etc.). Therefore, the neighborhood structure depends on the used operator and the used metric.
- The set of neighbors can be different for the genotypes and phenotypes.
- The distance between two individuals is determined by the number of moves between both individuals.

High-locality representations

Page 57

Locality - Different Types of Phenotype-Fitness Mappings

- Class1: Fitness difference to optimal solution is positively correlated with the distance to optimal solution. Structure of the search space guides local search methods to the optimal solution → easy for mutation-based search.
- Class 2: No correlation between fitness difference and distance to optimal solution. Structure of the search space provides no information for guided search methods → difficult for guided search methods.
- Class 3: Fitness difference is negatively correlated to distance to optimal solution. Structure of search space misleads local search methods to sub-optimal solutions → deceptive problems.

LACI

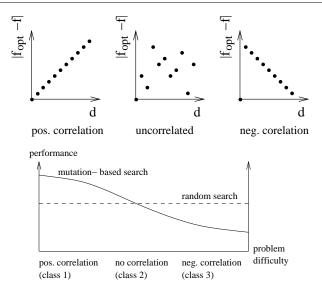
low locality

K H

B G

D F

E J



low-locality representations on genotype-phenotype mappings

B C D

high locality

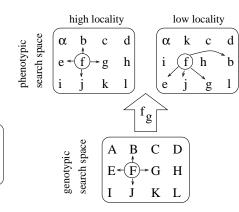
G H

K L

Influence of high versus

b

g



Effect of mutation for high versus low-locality representations

High-locality representations

Page 60

High-locality representations

phenotypic search space

Α

E F

J

Page 61

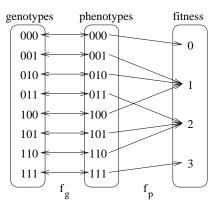
Locality - Low versus High-Locality Representations(2)

Class 3:

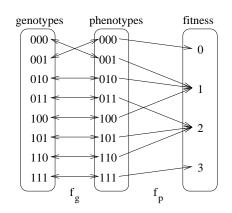
Class 1: Class 2: High-locality represen-High-locality represen- High-locality repre-tations preserve detations preserve diffi-sentations preserve ceptiveness of probculty of problem. Easy difficulty of problem. lem. Traps remain problems remain easy Problems remain traps. for guided search. difficult guided Low-locality for repreren- search. Low-locality sentations transform make Low-locality represen- problem to class 2 resentations easy problems more tations on average do problem. Deceptive difficult. Resulting not change class of problems become problem becomes of problem. Problems re- more easy to solve for main difficult. class 2. quided search.

Locality - An Example

- Both, genotypes and phenotypes are binary.
- We use the bit-flipping operator as a move (Hamming distance).
- One-max problem (class 1).
- All building blocks (regarding genotypes and phenotypes) are of size k = 1. Therefore, problem is easy for selectorecombinative GAs.



- A representation with lower locality.
- The neighborhood structure changes.
- Not all genotypic building blocks are of size 1. Although, fp remains unchanged, f becomes more difficult.



High-locality representations

Page 64

- High-locality representation.
- Problem easy for selectorecombinative GAs.
- Different fitness for genotypes 000 and 001.
- Problem more difficult for selectorecombinative GAs.
- Neighborhood not preserved by representation.

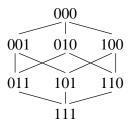
High-locality representations

Page 65

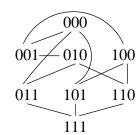
Page 67

Locality - An Example (4)

Neighborhood structure of the genotypes:



Resulting neighborhood structure of the phenotypes:



Comparing Representations

- We compare the performance of selectorecombinative GAs over all different representations for the one-max problem.
- When focusing on binary bitstrings and assigning l-bit genotypes to l-bit phenotypes, there are $2^{l}!$ different representations.
- For l=3 there are 8 different genotypes, resp. phenotypes, and $8!=40\ 320$ different representations.
- 36 different representations result in the same overall problem f (for the one-max problem).

High-locality representations Page 66 High-locality representations

- \bullet To reduce problem complexity, $x_g=111$ is always assigned to $x_p=111.$ Therefore, there are 7!=5040 different representations.
- We concatenate ten 3-bit problems and use a GA with tournament selection of size 2, uniform crossover, and N=16.

Story of the control of the control

High-locality representations

Page 68

High-locality representations

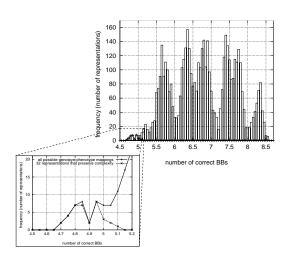
Page 69

Comparing Representations (4)

phenotypes fitness 000 001 010 011 100 101 110 110 3

- We compare the performance of selectorecombinative GAs over all different representations for the deceptive trap problem.
- ullet To reduce problem complexity, $x_g=111$ is always assigned to $x_p=111$. Therefore, there are 7!=5040 different representations.
- We concatenate ten 3-bit problems and use a GA with tournament selection of size, uniform crossover, and N=16.

Comparing Representations (5)



- When using high locality representations, genotypic neighbors correspond to phenotypic neighbors.
- High locality representations do not change the structure and difficulty of the problem.
 - Easy problems remain easy.
 - Difficult problems remain difficult.
- Locality depends on the used distance metrics which depend on the used operators.

High-locality representations

Page 72

Domino Convergence and Genetic Drift

Page 73

Exponentially Scaled Alleles

The alleles of a genotype can be of different importance for the construction of the phenotype.

In many real-world problems it is unclear if the genotypic alleles are uniformly or non-uniformly scaled.

A GA solves the most important alleles first and continues with lower salient alleles (domino convergence)

Genotypic alleles that have little influence on the phenotype are randomly fixed due to genetic drift.

- A Short Introduction to Representations
- Design Guidelines for Representations
- Properties of Representations
 - Redundant Representations and Neutral Networks
 - High-Locality Representations
 - Domino Convergence and Genetic Drift

Domino Convergence

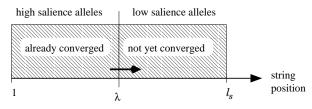
The contribution of the genotypic alleles to the construction of the phenotype can be either uniformly or non-uniformly scaled.

- Uniformly scaled representations:
 - Unary encoding, Gray encoding
 - All alleles are solved implicitly in parallel.
- Exponentially scaled representations:
 - Binary encoding
 - The alleles are solved step by step and domino convergence occurs.

The BinInt problem: $f(x) = \sum_{i=0}^{l-1} x_i 2^{l-i-1}$ can be decomposed in

- ullet the exponentially scaled representation $f_g(oldsymbol{x}_g) = \sum_{i=0}^{l-1} 2^i x_{g,i},$
- ullet and the problem $f_p(oldsymbol{x}_p)=x_p.$

When using GAs and non-uniformly scaled representations domino convergence occurs.



Domino Convergence and Genetic Drift

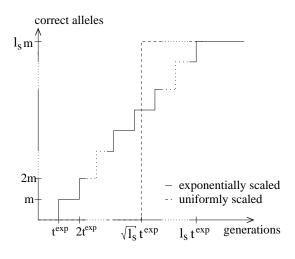
Page 76

Domino Convergence and Genetic Drift

Uniformly scaled alleles

Page 77

Domino Convergence (4)



Comparison of time complexity using constant selection intensity:

 t^{exp} : time for solving one exponentially scaled allele m: number of exponentially scaled building blocks

 l_s : length of one exponentially scaled building block

Genetic Drift

native GAs.

const sel. int.

 $O(\sqrt{l})$

If there is no selection pressure, genetic drift occurs. The random process of sampling individuals can result in in a population with only one type of allele.

Domino convergence changes the dynamics of selectorecombi-

const sel. int.

O(l)

Exponentially scaled representations result in longer GA runs!

Exponentially scaled alleles

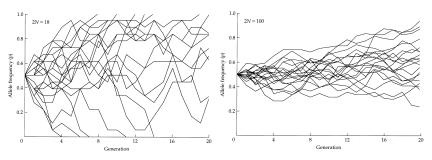
prop. sel.

 $O(2^l)$

Time complexity (neglecting genetic drift):

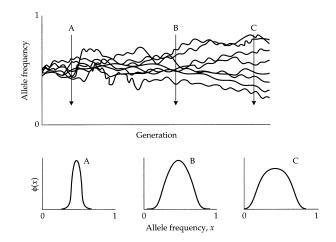
prop. sel.

 $O(l \ln(l))$



from: (Hartl and Clark, 1997, p. 271)

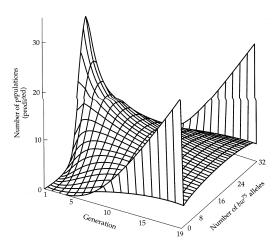
Genetic Drift (3)



from: (Hartl and Clark, 1997, p. 274)

Domino Convergence and Genetic Drift

Page 80



from: (Hartl and Clark, 1997, p. 281)

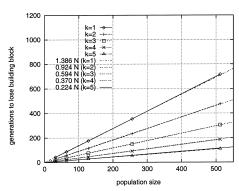
Domino Convergence and Genetic Drift

Page 81

Genetic Drift (4)

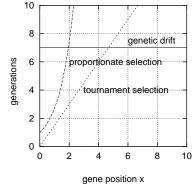
The drift time — using random sampling with replacement — in GAs is proportional to the population size N:

 $t_{drift} = cN,$ where c depends on the initial proportion.



from: (Lobo et al., 2000)

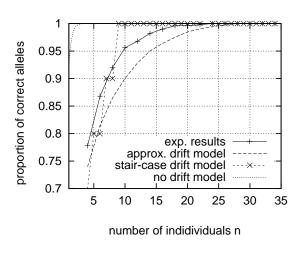
Genetic Drift and Domino Convergence



from: (Thierens et al., 1998)

Combining domino convergence and drift models:

- Drift models predict a constant generations upper boundary.
- Lower salient alleles are fixed randomly due to genetic drift.

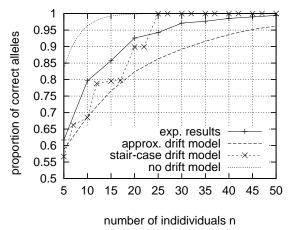


$$m = 1, l_s = 5$$

Simple GA with uniform crossover, no mutation, and tournament selection of size 2 without replacement.

Approx. drift model: Population sizing model based on the drift model of (Kimura, 1964).

Stair-case drift model: Solving time for one exp. scaled allele t^{exp} stays constant. Unsolved alleles remain in their initial state for $t < t_{drift}$.



m = 10. $l_s = 5$

Simple GA with uniform crossover, no mutation, and tournament selection of size 2 without replacement.

Approx. drift model: Population sizing model based on the drift model of (Kimura, 1964).

Stair-case drift model: Solving time for one exp. scaled allele t^{exp} stays constant. Unsolved alleles remain in their initial state for $t < t_{drift}$.

Domino Convergence and Genetic Drift

Page 84

Domino Convergence and Genetic Drift

Page 85

Exponentially scaled Representations - Summary

- Representations using exponentially scaled alleles change the dynamics of selectorecombinative GAs.
 - Exponentially scaled representations allow to find rough approximations after short time.
 - Uniformly scaled representations allow to find the best solution in shorter overall time.
- Due to genetic drift GAs using exponentially scaled representations need a larger population size.

Take home message

- Representations are important!
- Representations change the difficulty of a problem!
- Distinguish carefully between genotypes and phenotypes!
- Representations that are non-synonymously redundant are no good idea.
- Synonymously redundant representations can help you if you have problem-specific knowledge!
- Representations should have high locality if you want to solve easy problems.
- (Scaling of alleles changes dynamics of search. Non-uniformly scaled alleles are fast, but inaccurate.)

Last remark

Thanks for your attention and patience!

Further reading:

Rothlauf, Franz (2006). Representations for Genetic and Evolutionary Algorithms. Springer, Berlin, 2nd edition.

Last remark Page 88

- Ebner, M., Langguth, P., Albert, J., Shackleton, M., and Shipman, R. (2001). On neutral networks and evolvability. In *Proceedings of the 2001 Congress on Evolutionary Computation CEC2001*, pages 1–8, COEX, World Trade Center, 159 Samseong-dong, Gangnam-gu, Seoul, Korea. IEEE Press.
- Eshelman, L. J. and Schaffer, J. D. (1991). Preventing premature convergence in genetic algorithms by preventing incest. In Belew, R. K. and Booker, L. B., editors, *Proceedings of the Fourth International Conference on Genetic Algorithms*, pages 115–122, San Mateo, CA. Morgan Kaufmann.
- Feller, W. (1957). An Introduction to Probability Theory and its Applications, volume 1. John Wiley & Sons, New York, 1st edition.
- Fogel, D. B. and Stayton, L. C. (1994). On the effectiveness of crossover in simulated evolutionary optimization. *BioSystems*, 32:171–182.
- Fox, B. R. and McMahon, M. B. (1991). Genetic operators for sequencing problems. In Rawlins, G. J. E., editor, *Foundations of Genetic Algorithms*, pages 284–300, San Mateo, CA. Morgan Kaufmann.
- Gerrits, M. and Hogeweg, P. (1991). Redundant coding of an NP-complete problem allows effective Genetic Algorithm search. In Schwefel, H.-P. and Männer, R., editors, *Parallel Problem Solving from Nature*, pages 70–74, Berlin. Springer-Verlag.
- Goldberg, D. E. (1989). Genetic algorithms in search, optimization, and machine learning. Addison-Wesley, Reading, MA.

References

- Barnett, L. (1997). Tangled webs: Evolutionary dynamics on fitness landscapes with neutrality. Master's thesis, School of Cognitive Sciences, University of East Sussex, Brighton.
- Barnett, L. (1998). Ruggedness and neutrality: The NKp family of fitness landscapes. In Adami, C., Belew, R. K., Kitano, H., and Taylor, C., editors, *Proceedings of the 6th International Conference on Artificial Life (ALIFE-98)*, pages 18–27, Cambridge, MA, USA. MIT Press.
- Barnett, L. (2001). Netcrawling optimal evolutionary search with neutral networks. In *Proceedings of the 2001 Congress on Evolutionary Computation CEC01*, pages 30–37, Piscataway, NJ. IEEE Press.
- Beasley, D., Bull, D. R., and Martin, R. R. (1993). Reducing epitasis in combinatorial problems by expansive coding. In Forrest, S., editor, *Proceedings of the Fifth Inter*national Conference on Genetic Algorithms, pages 400–407, San Mateo, CA. Morgan Kaufmann.
- Cohoon, J. P., Hegde, S. U., Martin, W. N., and Richards, D. (1988). Floorplan design using distributed genetic algorithms. In *IEEE International Conference on Computer Aided-Design*, pages 452–455. IEEE.
- Davis, L. (1989). Adapting operator probabilities in genetic algorithms. In Schaffer, J. D., editor, Proceedings of the Third International Conference on Genetic Algorithms, pages 61–69, San Mateo, CA. Morgan Kaufmann.

References Page 89

- Goldberg, D. E. (1991). Real-coded genetic algorithms, virtual alphabets, and blocking. Complex Systems, 5(2):139–167. (Also IlliGAL Report 90001).
- Harik, G. R., Cantú-Paz, E., Goldberg, D. E., and Miller, B. L. (1997). The gambler's ruin problem, genetic algorithms, and the sizing of populations. In Bäck, T., editor, Proceedings of the Forth International Conference on Evolutionary Computation, pages 7–12, New York. IEEE Press.
- Hartl, D. L. and Clark, A. G. (1997). Principles of population genetics. Sinauer Associates, Sunderland, Massachusetts, 3 edition.
- Julstrom, B. A. (1999). Redundant genetic encodings may not be harmful. In Banzhaf, W., Daida, J., Eiben, A. E., Garzon, M. H., Honavar, V., Jakiela, M., and Smith, R. E., editors, *Proceedings of the Genetic and Evolutionary Computation Conference:* Volume 1, page 791, San Francisco, CA. Morgan Kaufmann Publishers.
- Kimura, M. (1964). Diffusion models in population genetics. J. Appl. Prob., 1:177–232.
- Kimura, M. (1983). The Neutral Theory of Molecular Evolution. Cambridge University Press.
- Knowles, J. D. and Watson, R. A. (2002). On the utility of redundant encodings in mutation-based evolutionary search. In Merelo, J. J., Adamidis, P., Beyer, H.-G., Fernandez-Villacanas, J.-L., and Schwefel, H.-P., editors, Parallel Problem Solving from Nature, PPSN VII, pages 88–98, Berlin. Springer-Verlag.

- Liepins, G. E. and Vose, M. D. (1990). Representational issues in genetic optimization. Journal of Experimental and Theoretical Artificial Intelligence, 2:101–115.
- Lobo, F. G., Goldberg, D. E., and Pelikan, M. (2000). Time complexity of genetic algorithms on exponentially scaled problems. In Whitley, D., Goldberg, D. E., Cantú-Paz, E., Spector, L., Parmee, L., and Beyer, H.-G., editors, *Proceedings of the Genetic and Evolutionary Computation Conference 2000*, pages 151–158, San Francisco, CA. Morgan Kaufmann Publishers.
- Palmer, C. C. (1994). An approach to a problem in network design using genetic algorithms. unpublished PhD thesis, Polytechnic University, Troy, NY.
- Radcliffe, N. J. (1992). Non-linear genetic representations. In Männer, R. and Manderick, B., editors, *Parallel Problem Solving from Nature- PPSN II*, pages 259–268, Berlin. Springer-Verlag.
- Radcliffe, N. J. (1997). Theoretical foundations and properties of evolutionary computations: schema processing. In Bäck, T., Fogel, D. B., and Michalewicz, Z., editors, *Handbook of Evolutionary Computation*, pages B2.5:1–B2.5:10. Institute of Physics Publishing and Oxford University Press, Bristol and New York.
- Raidl, G. R. (2000). An efficient evolutionary algorithm for the degree-constrained minimum spanning tree problem. In *Proceedings of 2000 IEEE International Conference on Evolutionary Computation*, pages 43–48, Piscataway, NJ. IEEE.

- N., and Rasmussen, S., editors, *Proceedings of Artificial Life VII*, page section III (Evolutionary and Adaptive Dynamics). MIT Press.
- Shipman, R., Shackleton, M., and Harvey, L. (2000b). The use of neutral genotypephenotype mappings for improved evoutionary search. *British Telecom Technology Journal*, 18(4):103–111.
- Smith, T., Husbands, P., and O'Shea, M. (2001a). Evolvability, neutrality and search space. Technical Report 535, School of Cognitive and Computing Sciences, University of Sussex.
- Smith, T., Husbands, P., and O'Shea, M. (2001b). Neutral networks and evolvability with complex genotype-phenotype mapping. In *Proceedings of the European Converence on Artificial Life: ECAL2001*, volume LNAI 2159, pages 272–281, Berlin. Springer.
- Smith, T., Husbands, P., and O'Shea, M. (2001c). Neutral networks in an evolutionary robotics search space. In of Electrical, I. and Engineers, E., editors, *Proceedings of 2001 IEEE International Conference on Evolutionary Computation*, pages 136–145, Piscataway, NJ. IEEE Service Center.
- Surry, D. and Radcliffe, N. (1996a). Formal algorithms + formal representations = search strategies. *Parallel Problem Solving from Nature- PPSN IV*, pages xx–xx.
- Surry, D. and Radcliffe, N. (1996b). Formal algorithms + formal representations = search strategies. In Voigt, H.-M., Ebeling, W., Rechenberg, I., and Schwefel, H.-P., editors,

- Reeves, C. (2000). Fitness landscapes: A guided tour. Joint tutorials of SAB 2000 and PPSN 2000. tutorial handbook.
- Ronald, S. (1997). Robust encodings in genetic algorithms: A survey of encoding issues. In *Proceedings of the Forth International Conference on Evolutionary Computation*, pages 43–48, Piscataway, NJ. IEEE.
- Ronald, S., Asenstorfer, J., and Vincent, M. (1995). Representational redundancy in evolutionary algorithms. In 1995 IEEE International Conference on Evolutionary Computation, volume 2, pages 631–636, Piscataway, NJ. IEEE Service Center.
- Rothlauf, F. and Goldberg, D. E. (2003). Redundant representations in evolutionary computation. *Evolutionary Computation*, 11(4):381–415.
- Shackleton, M., Shipman, R., and Ebner, M. (2000). An investigation of redundant genotypephenotype mappings and their role in evolutionary search. In *Proceedings of the 2000 Congress on Evolutionary Computation CEC00*, pages 493–500, La Jolla Marriott Hotel La Jolla. California. USA. IEEE Press.
- Shipman, R. (1999). Genetic redundancy: Desirable or problematic for evolutionary adaptation? In *Proceedings of the 4th International Conference on Artificial Neural Networks and Genetic Algorithms (ICANNGA)*, pages 1–11. Springer Verlag.
- Shipman, R., Shackleton, M., Ebner, M., and Watson, R. (2000a). Neutral search spaces for artificial evolution: A lesson from life. In Bedau, M., McCaskill, J., Packard,

- Parallel Problem Solving from Nature- PPSN IV, pages 366–375, Berlin. Springer-Verlag.
- Thierens, D., Goldberg, D. E., and Pereira, Â. G. (1998). Domino convergence, drift, and the temporal-salience structure of problems. In of Electrical, I. and Engineers, E., editors, *Proceedings of 1998 IEEE International Conference on Evolutionary Computation*, pages 535–540, Piscataway, NJ. IEEE Service Center.
- Toussaint, M. and Igel, C. (2002). Neutrality: A necessity for self-adaptation. In Fogel, D. B., El-Sharkawi, M. A., Yao, X., Greenwood, G., Iba, H., Marrow, P., and Shackleton, M., editors, *Proceedings of the 2002 Congress on Evolutionary Computation CEC2002*, pages 1354–1359. IEEE Press.
- Whitley, D. (2000). Walsh analysis, schemata, embedded landscapes and no free lunch. Joint Tutorials of SAB 2000 and PPSN 2000.
- Yu, T. and Miller, J. (2001). Neutrality and evolvability of Boolean function landscapes. In Proceedings of the 4th European Conference on Genetic Programming (EuroGP), volume LNCS 2038, pages 204–217. Springer.
- Yu, T. and Miller, J. (2002). Finding needles in haystacks is not hard with neutrality. In *Proceedings of the 5th European Conference on Genetic Programming (EuroGP)*, volume LNCS, pages 13–25. Springer.